



# FY23 Annual Report

MS. HENRY



Ms. Henry: School Leader

Ms. Coca:

Learning Center Coordinator

Ms. Gunn:

School Operations Manager

Ms. Kean:

School Counselor

Ms. Pierre:

School Counselor

Mr. Smith:

Community Liaison

Mrs. Rodriguez:

Registrar

Ms. Languasco:

Paraprofessional

Mr. Dunsizer:

Science Teacher

Mr. Dunbar:

Social Studies Teacher

Mrs. Fidler:

**English Teacher** 

Mrs. Stover:

Intervention Math Teacher

Mr. Kassim: Math Teacher

Ms. Brex: Art Teacher

Mr. Weidner:

Intervention Specialist

Ms. Porter:

Intervention Specialist

Mr. Tanner:

Intervention Specialist

Ms. Newsome:

Student Retention Specialist



### Vision Statement

At FLEX High School, our students will be the foundation for our community by empowering all to successfully pursue post-secondary goals and creative aspirations.

#### Mission Statement

At FLEX High School, our mission is to use innovative data driven and research-based strategies to facilitate continuous improvement in meeting the diverse needs of all students. We will provide wraparound services to ensure students pursue achievable goals for their future.



## **Enrollment 2022-2023**

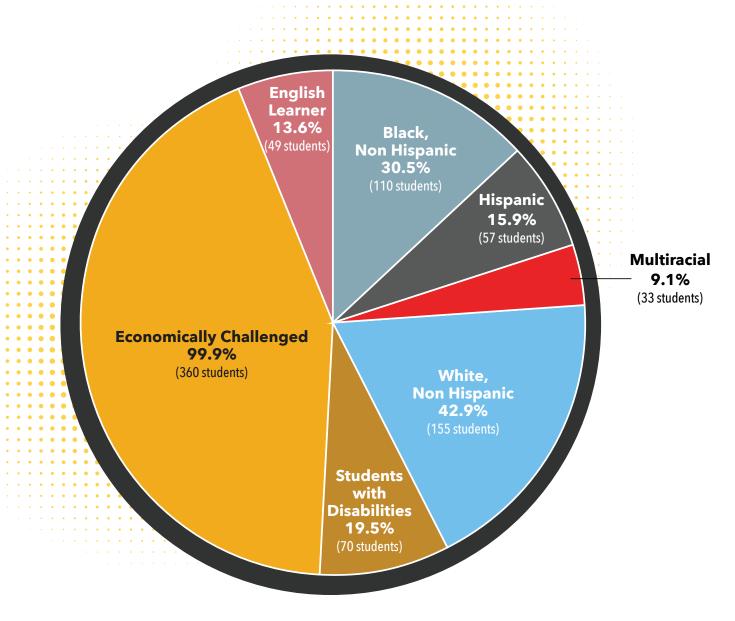
**FTE: 360** 

SPED Program: 19.5%

Economically Disadvantaged: 100%

Academically Disadvantage: Over 90%

English Learners: 13.6%

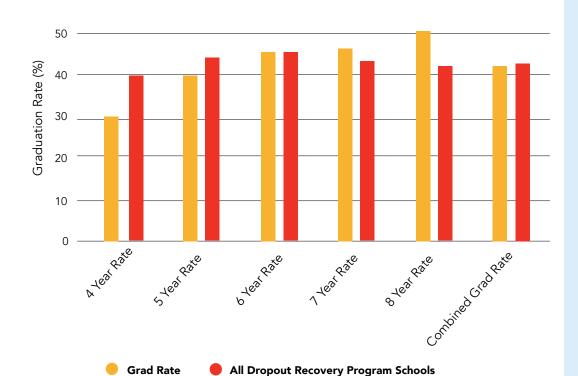


American Indian or Alaskan Native, NC • Asian or Pacific Islander, NC • Migrant, NC If Enrollment is less than 10, results are not Calculated (NC)

## Report Card SY 2022-2023

FLEX High Columbus received the rating of:

#### **EXCEEDS STANDARDS**





#### FLEX High School Columbus,

with a combined graduation rate of

## **42.6**%, exceeds

the graduation standards for DORP schools.

> \*To view more specific measures see:

https://reportcard. education.ohio.gov/dorp/ overview/015237



## **Achievement Rating**

Flex High School School Grade



Meets Standards School Rating

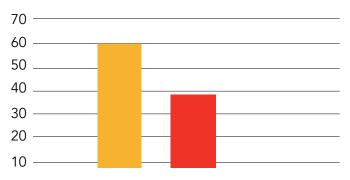
#### **Achievement Component**

The High School Test Passage Rate measure represents the number represents the number of students who meet applicable criteria on assessments that are required for graduation.

Students meeting applicable criteria on tests



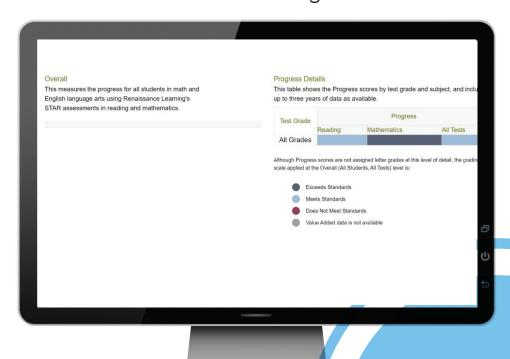
How Does this School Compare to the Other Dropout Recovery Program Schools in Ohio



FLEX High School Columbus **met expectations** in the Achievement rating for rating Dropout Prevention and Recovery Schools and **scores higher** in comparison to other Dropout Prevention and Recovery schools.

## **Testing**

Flex High Demonstrates Progress



FLEX **met expectations** in the Progress rating in the areas of math and reading using STAR assessments.




# Graduations



## **Highlights 2022-2023**

FLEX enjoys connecting with families/partners to celebrate successes by providing a full school experience to establish a community that exudes our goal to cultivate positive citizens.







\*Ask your mentor teacher if you have questions.







**Grand Opening** 567 W. Broad Street

### Financials FY23

Flex High School, Inc. Annual Report Summary For the Year Ending June 30, 2023

	Revenues
State Sources	3,214,986
Federal Sources	694,584
Local Sources	60,776
TOTAL REVENUES	3,970,346

	Expenses
Salaries & Wages	943,022
Employee Benefits	655,442
Purchased Services	952,500
Supplies & Materials	85,880
Capital Outlay	1,492,023
Other Expenses	81,493
TOTAL EXPENSES	4,210,360

Sponsor Statement Buckeye Community Hope Foundation (BCHF) relies on multiple sources of data to evaluate the community school's performance including academic performance on national normed tests and academic scores published by the Department of Education & Workforce on the Local Report Card. In addition, BCHF conducts multiple onsite visits to the school throughout the year to ensure compliance with all Rule and Law, as well as, the sponsorship contract. Performance results for the school will be available for the 2022-2023 school year on the BCHF website www.bchf.org after November 30.

